

STATE OF WISCONSIN









Assembly District 25

Act 43 with Baldus et. al. vs. Brennan et. al 2012

Source: The geography displayed is from TIGER 2010.

Projection: All data is projected in Wisconsin Transverse Mercator (WTM 8391)

Legislative Technology Services Bureau
17 W. Main St., Suite 200
Madison, WI 53703
(608) 266-6640, Ext. 1
www.legis.wisconsin.gov/redistricting

-  Senate Districts
-  Counties
-  Cities, Towns and Villages
-  Water
-  Interstates
-  US Routes
-  Major Roads
-  Local Roads

0 0.25 0.5 1 1.5 2 Miles

