Department of Workforce Development
Secretary's Office
201 E. Washington Avenue
P.O. Box 7946
Madison, WI 53707-7946
Telephone: (608 266-3131
Fax: (608 266-1784
Email: sec@dwd.wisconsin.gov



Scott Walker, Governor Reginald J. Newson, Secretary

March 13, 2015

State Senator Robert Cowles Co-Chair, Legislative Audit Committee PO Box 7882 Madison, WI 53707

State Representative Samantha Kerman Co-Chair, Legislative Audit Committee PO Box 8952 Madison, WI 53707

Dear Co-Chairs:

Thank you for the opportunity to follow-up on the recommendations included in the Legislative Audit Bureau's report regarding initial claims processing for Unemployment Insurance. The Department of Workforce Development (DWD) appreciates the interest taken by the committee and the Legislative Audit Bureau in the work initiated by DWD to address the concerns raised in the audit report even prior to audit request.

The attached "Wisconsin Unemployment Insurance Progress Report" includes the number of answered, abandoned, and blocked calls to the Unemployment Insurance call centers through the winter peak of 2014 to early 2105. In addition, DWD's most recent report on "Detection and Prevention of Fraud in the Unemployment Insurance Program," which is submitted annually to the Unemployment Insurance Advisory Council (UIAC) pursuant to §108.14(19), breaks out the years in which overpayments were recouped as requested by the audit.

The attached reports demonstrate the Department's commitment to exceptional customer service and to protecting taxpayers by administering an efficient and accurate Unemployment Insurance system in Wisconsin.

Thank you again for the opportunity to provide this information and please let me know if you have any questions.

Sincerely,

Reginald J. Newson

Secretary

Attachments

Cc: Joe Chrisman, Legislative Audit Bureau

Neuson



Wisconsin Unemployment Insurance Progress Report March 13, 2015

The Department of Workforce Development (DWD) is pleased to present this report on the status of the State of Wisconsin Unemployment Insurance (UI) program.

Wisconsin's unemployment rate has fallen by 3.1% since Governor Walker took office, from 8.1% in December 2010 to 5.0% in January 2015, and is at its lowest point since August 2008. The Unemployment Insurance Trust Fund became solvent for the first time since early 2009, and the Department achieved significant improvements in a variety of customer service metrics.



The UI Trust Fund ended 2014 with a positive balance exceeding \$215 million. In January of 2011 the fund had a negative balance of \$1.4 billion.



Since July 1, 2014, zero calls to the Department's call centers have been blocked and 99.4% of all calls have been answered within 10 minutes.



A new internet claims application, under development since 2012, went online in 2014 allowing the vast majority of initial claims to be completed online.



Overpayments resulting from UI fraud decreased in 2014 by 17.5%. Additional fraud investigators were hired in 2014.

The Department is committed to continued improvement in customer service, prevention and detection of waste, fraud and abuse, and will continue to strive to administer the UI program more efficiently.

The Department looks forward to working with the Legislature and the Unemployment Insurance Advisory Council (UIAC) to move Wisconsin's UI program forward.

Sincerely,

Reggie Newson, Secretary

Department of Workforce Development

leginal J. Neuser

Joe Handrick

Joe Handrick, Administrator Unemployment Insurance Division

TABLE OF CONTENTS

Health of the Trust Fund Page 2

FUTA Tax Credit Restored Page 2

Call Center Performance Pages 3-4

Hearing and Appeals

Page 5

Non-Automated Claims

Page 5

Efforts to Prevent and

Recoup Overpayments

Pages 6-8



The Wisconsin Unemployment Trust Fund

"A financially stable and growing UI trust fund helps to support the probusiness climate that Wisconsin's job creators need to expand and create more opportunities for working families."

~ Secretary Reggie Newson

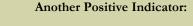
After inheriting an Unemployment Insurance Trust Fund deficit of \$1.4 billion in January of 2011, Governor Scott Walker and the Legislature enacted historic reforms that moved the Trust Fund in 2014 to its first positive balance since January of 2009.

As part of the Great Recession, Wisconsin was one of over 30 states that accumulated federal UI trust fund loans to pay unprecedented claim volumes.

Wisconsin paid off its federal loans and the Wisconsin Trust Fund moved into positive territory in May of 2014. The Trust Fund closed the year with a balance exceeding \$215 million.

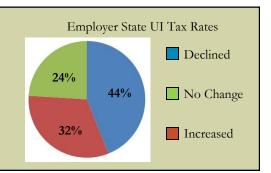
The Trust Fund balance is expected to grow in the coming year as Wisconsin's economy continues to grow and job creation remains robust. Contributing to this positive Trust Fund growth are the following facts:

- ♦ Wisconsin's unemployment rate has fallen by 3.1% since December of 2010 from 8.1% to 5.0%;
- ◆ The number of Initial UI Wisconsin claims in 2014 dropped to their lowest level since 1999;
- Continued UI claims in the state during 2014 were also at their lowest level since 2000;
- Regular benefits paid in 2014 decreased by \$150 million, or 19.0% compared to 2013.



Another indicator that points to a strong Wisconsin economy can be found in the UI tax rate that employers must pay. Each employer's tax rate is based upon their "experience rating."

In a growing economy, the number of employers who see their rates go down will exceed those who see an increase. From 2014 to 2015, 44% of Wisconsin employers experienced a UI tax rate decline while the rate remained steady for another 24%.



The FUTA Tax Credit: Fully Restored

WISCONSIN DWD

Wisconsin has repaid all federal loans from the Great Recession, and the Trust Fund now has a positive balance. As a result, Wisconsin employers received the full Federal Unemployment Tax (FUTA) Credit for 2014.

With the credit fully restored, the FUTA rate has been lowered from 1.5% on the first \$7,000 of an employee's wages down to 0.6% — a 60% reduction. For a business with 50 full-time employees, this will mean a \$3,150 reduction in federal unemployment taxes.



Call Center Performance: Challenges and Change

The challenge...

"It can be challenging for DWD to handle significant, temporary increases in calls during certain times of the year."

~ LAB Audit



"DWD is taking steps to reduce the likelihood that large numbers of calls will be blocked in the future."

~ LAB Audit



The change...

"Thanks to the actions taken by the Department, there have been ZERO blocked calls since May of 2014." *

> ~ Joe Handrick, UI Administrator

*Note: This period of ZERO blocked calls extends to the date of publication of this report including the peak winter-workload period of January and February, 2015

On December 16, 2014, the Legislative Audit Bureau (LAB) provided the Legislature's Joint Committee on Audit with a report titled, "Initial Claims Processing for Unemployment Insurance."

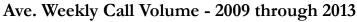
The audit indicated that the issues identified by the LAB had either been, or were in the process of being, addressed by the Department. The audit contained no recommendations for program or process changes at the UI Division call centers.

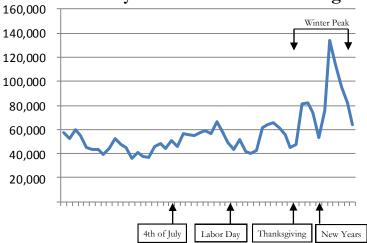
The audit recommended that the Department, "report to the Joint Legislative Audit Committee by March 16, 2015, on the numbers of answered, abandoned, and blocked calls to its unemployment benefits call centers each month from November 2014 through February 2015."

Blocked Calls: The Historical Challenge

As noted in the audit report, blocked calls were not new in the winter of 2013-14 but are related to the extreme spike in call volume seen in the early winter each and every year.

Like other cold-weather states, Wisconsin sees a large increase in UI claims during the season running from late November through mid-February. Furthermore, a disproportionate percentage of calls to UI are made on Mondays. This seasonal spike is portrayed in the graph below.





As the Legislative Audit Bureau pointed out, the winter of 2013-14 was especially volatile partly due to the extreme cold which dampened normal winter-time economic activity, and because the federal government ended its program of extended UI benefits.

While blocked calls and long wait times have been the norm during the early winter over the course of many years, Secretary Newson believes this lack of customer service — albeit temporary — is not acceptable and directed it be fixed.

Continued on next page...



Call Center Performance: Challenges and Change, Continued...

Change Occurs: Zero Blocked Calls Since May of 2014

As illustrated in the chart below, there have been zero blocked calls since May of last year. Additionally, the Department achieved this without any increase in either permanent or limited term employee (LTE) positions as compared to prior years.

The hiring of additional full-time workers in response to a short-term, seasonal call influx would not be fiscally prudent. Likewise, LTEs offer limited use because the complexity of the UI system is such that it takes weeks of training in order to be able to handle calls and process claims.

In the fall of 2014, the Division instituted a rapid-response system in which division personnel, who do not work in the call centers but have robust knowledge of the UI claims system, could be called upon nearly instantaneously to answer calls during peak times.

As noted in the audit report, nearly 200 non-call center employees were incorporated in this effort (the regular compliment of call center claims specialists is approximately 110). Thus, the Department roughly tripled its capacity without any additional hiring. When the call queues begin to fill, the system activates the appropriate number of additional employees needed to handle the demand.

Updated Table 4 from the Legislative Audit Bureau Report — Telephone Calls to DWD's Unemployment Benefit Call Centers

Fiscal Year	Answered by Call Centers	Abandoned ¹	Blocked	Total	Percent Blocked
2011-12	1,052,800	287,800	1,033,300	2,374,000	43.5%
2012-13	876,300	423,800	935,400	2,235,500	41.8%
2013-14	761,700	332,800	1,651,900	2,746,300	60.2%
2014-15 (to 2/28)) 628,773	19,325	0	648,098	0.0%

Call Center Numbers from November, 2014 Through February, 2015

(As requested by the LAB Audit released in December, 2014)

	Answered by Call Centers	Abandoned ¹	Blocked	Total	Percent Blocked
Nov 2014 — February 2015	348,130	11,177	0	359,307	0.0%

2012: Modernization Efforts Begin

Long before the legislative audit was commissioned, Secretary Newson recognized that a telephone-based system for handling claims relied on 20th century technology and was not the best service model for the future. In 2012, Secretary Newson began modernization efforts that paid dividends in 2014.

The Department implemented a newly remodeled internet-based claim filing tool in 2014. This Internet Claim Redesign (ICR) was noted by the Legislative Audit Bureau and is assisting the Division to decrease the call volume at the call centers.

Prior to implementation of ICR in 2014, approximately 50% of individuals who started their UI claims process online were able to complete online — the remainder had to call a call center. Now in 2015, over 80% of those who begin the process online are able to complete online. The next generation upgrade to the system occurred in February of 2015 in which the 80% completion rate is expected to continue to rise.

An abandoned call is one in which the caller voluntarily disconnects prior to our ability to answer (for example: while the automated message is playing directing them to the internet). In prior years, the high number of abandoned calls was associated with long wait times experienced by callers. Since June of 2014, caller wait times have been quite low (averaging under 2 minutes). Callers are greeted with a message informing them of the new easy-to-use internet claims system and are encouraged to go there for immediate service. Therefore, claimants who call in initially but then opt for immediate self-help on the internet are registered as "abandoned" but their choice to move to the internet is a positive development.



Hearing and Appeals

"We found that DWD has improved the timeliness of appeal decisions issued by its administrative law judges in recent years."

~ LAB Audit

"DWD's administrative law judges generally issued appeals decisions faster than required by federal law."

~ LAB Audit

The LAB audit included statistics on appeals through June of 2014. The Department is pleased to report that the positive results published in the audit report continued throughout the remainder of 2014.

Below are statistics from the entirety of 2014 relating to appeals of UI benefit decisions:

UI Benefit Appeals Decision Data—2014

- ◆ Total number of UI benefit appeals decisions: 21,920
- ◆ Decisions issued within 30 days: 72.1% (federal standard is 60%)
- ◆ Decisions issued within 45 days: 94.0% (federal standard is 80%)

Non-Automated Claims



One of the outcomes of the Great Recession and federal extended-UI benefits was a backlog of claims that needed to be handled by the Non-Automated Claims unit (NAC).

As noted in the audit report, this backlog peaked in 2012 at more than 10,000 non-automated claims with a wait time of 12 weeks or more.

This backlog was eliminated in 2014. At the present time, processing of all NAC claims begins immediately upon receipt.

"In summer of 2012, DWD reported there was a backlog of more than 10,000 non-automated claims with a wait time of 12 weeks or longer."

~ LAB Audit

"We are pleased to report that the NAC backlog was entirely eliminated in 2014."

~ Secretary Reggie Newson



Efforts to Prevent and Recoup Overpayments

UI fraud and identity theft is a growing problem nationally. A study released in 2013 by the St. Louis Federal Reserve found that in 2011, **\$108 billion** in UI benefits were paid nationally. Of this national total, **\$3.3 billion** or **3.1%** was obtained fraudulently. In 2014 Wisconsin experienced fraudulent payments at a rate of 2.8%.

"We will continue seeking ways to further enhance our UI fraud prevention, detection and enforcement measures. We must do everything we can to make sure all tax dollars are spent wisely."

~ Secretary Reggie Newson

While only a small portion of UI paid benefits are obtained fraudulently, the Department continues to pursue Secretary Newson's directive to eliminate waste, fraud and abuse.

In 2014, the amount of fraudulent payments declined once again. The reduction is demonstrated in the table below.

Fraud Overpayments						
		,	Year-to-Year			
	2013	2014	Change			
Number of cases:	14,682	13,034	-11.2%			
Fraud overpayment:	\$24,796,194	\$20,455,759	-17.5%			

Causes of Overpayments FY 11-14

"Individuals who unintentionally provided inaccurate information accounted for 84.7 percent of the number of overpayments DWD identified from FY 2011-12 through FY 2013-14"

~ LAB Audit

	Number of	Percentage	¹ The count of unique individuals in this category was 222,835.
Reason	Overpayments	of Total	
Unintentional individual error ¹	577,000	84.7%	² The count of unique individuals in this category was 44,488. Current law provides for a 15% penalty on
Intentional individual fault ²	64,700	9.5%	overpayments made as a result of an individual
No fault	27,100	4.0%	intentionally providing inaccurate information. The
DWD error	6,700	1.0%	Governor, in his recently introduced state budget, proposes raising this penalty to 40%.
Multiple party errors	3,300	0.5%	proposes raising this penalty to 4070.
Other ³	2,6 00	0.4%	³ Includes overpayments made from a now discontinued
TOTAL	681,400	100%	federal program funded by the American Recovery and Reinvestment Act of 2009.



Prevention and Detection Tools

- ♦ Human intelligence This is an often overlooked but critical tool. Nearly every employee in the Unemployment Insurance Division has a role in detecting and preventing fraud. Claims specialists are specially trained to identify claim traits or patterns that are indicative of malfeasance. In addition to having fraud prevention interwoven into UI employee's daily jobs, the Department hired additional fraud investigators in 2014 whose sole function is to combat fraudulent activities. These new positions were funded through a special federal grant.
- ♦ Education Claimants entering the UI system are reminded early and often of the penalties that await a person who defrauds the Wisconsin UI system. The Governor's 2015-2017 state budget proposes even tougher penalties:
 - ⇒ When a person intentionally providing inaccurate information and this misinformation results in an overpayment, a 15% penalty is levied in addition to repayment of the overpayment. The budget would raise this penalty to 40%;
 - ⇒ The budget proposes increased criminal penalties for UI fraud to match those provided in law for other types of fraud.
- Employer Notification When a claim is filed, the employers against whom the claim is charged are notified. Employers play an important role in the prevention of improper payments.
- Cross-Matching The Department utilizes a number of cross-matching techniques. Among those utilized are:
 - ⇒ Incarceration cross-match (including APPRISS) Helps to identify and stop payments to individuals who are not able and available for work due to incarceration;
 - ⇒ Wisconsin and national new-hire cross match —Most fraud is not committed when a person first applies for UI, but rather when they continue to claim benefits after returning to work;
 - ⇒ Quarterly wage cross match Current statutes require employers to provide employee wage information to the Department on a quarterly basis. The Department then compares this information to claims filed by individuals.
- Audits As required by law, a claimant must complete four job search actions per week. In 2014, the Department conducted 11,394 random work search audits resulting in 4,780 decisions to deny benefits. This resulted in a savings to the UI Trust Fund in the amount of \$1.2 million. In late 2014, the Department increased the number of audits conducted from 200 to 1,200 per week.
- ♦ Tip Hotlines The Department makes it easy and confidential for employers and the public to report suspected fraud. In 2014, the Department received 1,794 tips through the Fraud Hotline, 2,402 contacts through our employer line, and 503 tips on our website's fraud tip page.

New Detection Tool: APPRISS

In order to be eligible for UI benefits, a claimant must be both able and available for work. Individuals who are incarcerated for more than 48 hours do not meet this eligibility standard.

For many years, the Department has utilized a cross-matching system in conjunction with the Social Security Administration. This system was of minimal use since the database was only updated on a monthly basis.

In 2014, the Department began to utilize a third-party software technology known as APPRISS. The APPRISS database contains information on inmate booking and release for all of Wisconsin's county jails, all Wisconsin state prisons, and over 70% of incarceration facilities across the nation.

As a result, the Department receives information on incarcerated persons on a weekly basis. In 2014 the Department's systems identified 575 instances of an individual attempting to claim UI while incarcerated.



Prevention, Step One: Identity Verification

The Department utilizes Social Security Administration records and Wisconsin Department of Transportation records to help ensure an individual is not claiming benefits fraudulently on behalf of another person.

As identity theft schemes grow more common and complex, so must the Department's methods of detecting them. The Department in 2014 instituted a series of security measures that allow it to better detect and halt claims made by identity thieves.

The Department also has implemented new scanning systems aimed at detecting fictitious employers.

Criminal Prosecution

The Department is working with the Department of Justice and district attorneys to increase prosecution efforts. While administrative tools (such as wage garnishment) permit for more efficient and faster recoupment of benefits, the Department recognizes that criminal prosecution can play an important preventative role through the power of deterrence.

In 2014, 19 cases were referred for state criminal prosecution and an additional five were convicted in the United States Eastern District of Wisconsin in relation to a fictitious employer scam.

"Milwaukee Man Sentenced to 6 Years in Prison for Unemployment Insurance Fraud and Identity Theft"

~ US Department
of Justice news release

Recoupment Tools

While the ultimate objective is to prevent any payments from being made that are not rightfully due to a claimant, recouping improper payments is critically important. In recent years, the Department has demonstrated a 78% success rate in overpayment recoupment.

The Department has a number of tools at its disposal that it uses with great success. The Department can garnish wages, issue judgments, or intercept state and federal tax refunds. The ability to intercept federal tax refunds is a result of the Department's participation in the Treasury Offset Program (TOP) which resulted in the recovery of a total of \$9.6 million in 2014 (\$8.2 million fraud, \$1.4 million non-fraud).

Individuals who benefit from overpayments can have their benefits withheld until the state is made whole. The Department is currently enforcing increased penalties that were enacted by the Governor and Legislature in 2011.

For example, if a claimant is found to have concealed wages, they must not only re-pay any overpayment made to them, but they are subject to a loss of future benefits equal to 2, 4, or 8 times their weekly benefit rate depending on whether it was their first, second or third offense.

By utilizing the tools available through TOP, the Department was able to recover \$8.2 million in fraud overpayments and \$400,000 in fraud penalties in 2014."

~ Annual Fraud Report

aud					
aud					
	Non-Fraud	TOTAL			
19,138	\$9,219,534	\$11,238,672			
76,411	\$4,354,600	\$11,431,011			
86,712	\$1,836,201	\$6,822,913			
34,653	\$1,550,658	\$5,185,311			
29,473	\$831,355	\$3,260,828			
10,950	\$399,430	\$1,210,380			
16,319	\$494,608	\$1,310,927			
Total Collected					
73,656	\$18,686,386	\$40,460,042			
	73,656	73,656 \$18,686,386			



Detection and Prevention of Fraud in the Unemployment Insurance Program

Annual Report to the Unemployment Insurance Advisory Council for the Calendar Year 2014

March 15, 2015

This report is provided to the Unemployment Insurance Advisory Council by the Department of Workforce Development, as required by Wis. Stat. §108.14(19), summarizing the Department's activities in the prevention, detection and prosecution of fraud in the Unemployment Insurance program in 2014.

Table of Contents

	Page
Introduction	3
What is Fraud? An Effort to Educate	3
Prevention and Detection	5
Outcomes for Calendar Year 2014	7
Other Notable Programs	9
Maintaining Program Integrity	12
Conclusion	13
Appendices	14

This report summarizes the Department of Workforce Development's (Department) efforts to combat waste, fraud, and abuse in the Unemployment Insurance (UI) program for calendar year 2014. The report is presented to the Unemployment Insurance Advisory Council on or before March 15, 2015, pursuant to Wis. Stat. §108.14(19).

Introduction

Unemployment Insurance Fraud is a growing problem which impacts UI programs across the nation. A study released in 2013 by the St. Louis Federal Reserve found that in 2011 **\$108 billion** in UI benefits were paid nationally, of which **\$3.3 billion** was obtained fraudulently. The largest share of fraudulently obtained benefits was attributed to individuals who continued to claim UI benefits after returning to work (\$2.2 billion).¹

Federal funding amounts are based on the projected workload for the upcoming fiscal year. This is calculated using a state's actual workload from the previous three years and a mathematical formula which takes into account economic fluctuations. As a result, state UI agencies develop surplus funding during recessionary years which is later depleted during periods of economic recovery. The federal funding model provides very little money for program integrity initiatives, causing state UI programs to lag behind similar public sector agencies and private sector industries in developing 21st century fraud fighting tools.

The Department relies heavily on its partners, employers, and claimants to assist in ferreting out fraudulent claims. When employers do not promptly respond to benefit charging notifications, some fraudsters go unchecked. The Department also relies on individual workers to immediately notify the Department when they receive mailings that notify them of a UI claim that they did not file.

In addition to information provided by employers and employees, the Department utilizes numerous tools to detect, prevent and recover fraudulently obtained funds. This report summarizes the Department 's efforts to efficiently serve our customers, effectively manage Wisconsin's UI Trust Fund and provides descriptions of some of the most effective tools available to fight fraud that are used in Wisconsin and across the country.

What is Fraud? An Effort to Educate

Unemployment Insurance fraud is committed when a claimant intentionally provides false or inaccurate information in an effort to obtain benefits or by an employer to avoid Wisconsin UI tax liability. Some common examples of fraud include: an individual who returns to work but continues to claim benefits; an individual who works part-time but does not report work performed and wages earned on the weekly claim certification;

3

¹ https://www.stlouisfed.org/Publications/Regional-Economist/April-2013/Who-Is-Concealing-Earnings-Â and-Still-Collecting-Â Unemployment-Benefits

claimants who falsify work search documents in an effort to receive benefits; and an employer who deliberately misclassifies an employee in an attempt to avoid paying UI tax for the services performed.

The Department takes a proactive approach to reduce the proliferation of fraud by educating both employers and claimants on the legal consequences of committing fraud. Penalties for committing UI fraud are communicated to claimants and employers through numerous mediums, including:

- Notices on the telephone and web-based initial and weekly claim systems regarding the potential legal consequences of committing fraud;
- Handbooks available online for claimants and employers containing warnings regarding fraud and the potential consequences;
- ◆ UI Internet resources for employers and employees including "Frequently Asked Questions about UI Benefit Fraud" and methods for reporting UI fraud;
- Dissemination of information on the impact of fraud during Labor Law Clinics for employers and Rapid Response sessions for employees being laid off from their jobs;
- Personal interactions between Department staff and our customers;
- ◆ Discussions with employers about the importance of verifying employee identity and submitting accurate wage reports:
- Letters advising employers against discouraging employees from filing for UI;
- Correspondence to claimants educating them on accurate wage reporting requirements;
- Presentations to district attorneys regarding the importance of prosecuting unemployment fraud cases;
- Providing a pamphlet to employers, "How to Protect Your Business From Higher Taxes", which is posted at http://dwd.wisconsin.gov/dwd/publications/ui/uct_17287_p.pdf;
- Providing a pamphlet for claimants, "Top 10 Things You Should Know About the Unemployment Insurance System When Filing Your Claim", which is posted at http://dwd.wisconsin.gov/dwd/publications/ui/ucb17144p.pdf;
- Employer and Claimant handbooks contain information on how to accurately file a claim for UI benefits and how to properly classify a worker in accordance with Wisconsin law:

 Wisconsin's Worker Classification website is the only one in the nation that educates employers on proper classification of workers as either employees or independent contractors.

Prevention and Detection

The Department has multiple tools to detect and prevent fraud at its disposal when educational efforts fail to achieve the desired results. By cross-referencing Federal Social Security Administration records and Wisconsin Department of Transportation records, the Department attempts to ensure that an individual is not claiming benefits fraudulently on behalf of another person. The Department also reviews employer wage files to determine a claimant's work history.

Other fraud prevention tools include:

- ◆ Benefit Payment Notices informing employers of UI benefit charges to their account;
- Non-citizen work authorization verification with United States Citizenship and Immigration Services (USCIS) when the claimant is not a U.S. citizen;
- Blocking everyone from using our bank account number to initiate unauthorized electronic fund transfer transactions;
- Scanning employer tax and benefit charge information to identify potential fictitious employers.

Although the Department expends considerable time and resources in fraud prevention activities, when individuals are not deterred from committing UI fraud, the Department has a wide range of systems and methods to detect and recover fraudulently paid benefits.

The Department utilizes numerous cross-matches (described below) that assist in detecting "work and wage" and other types of UI fraud.

Quarterly Wage Cross-Match

The Department's primary fraud detection method is the cross-match of benefit payment records with the wage records submitted by employers on quarterly wage reports.

Interstate Wage Record Cross-Match

The Department utilizes a quarterly cross-match of benefit payment records with the wage records submitted by *interstate* employers on quarterly wage reports.

Wisconsin and National New Hire Cross-Match

Employers are required to report basic information about employees who are newly hired, rehired, or who return to work after a separation from employment. Additionally, department staff cross-match UI payment records and initial claims with new hire information.

Vital Statistics (Death Records) Cross-Match

The Department of Health Services provides a record of deaths in Wisconsin from the Vital Statistics section once per month. This data is then cross-matched with claimant data to determine if UI claims continue to be filed beyond the claimant's death.

Additional approaches utilized to prevent and detect fraud include:

- ◆ Systematic Alien Verification for Entitlements (SAVE) Program with the USCIS;
- Audits of employers;
- Employer complaints and tips from the public concerning suspected fraudulent claims;
- Department staff detection during investigation and review of UI records;
- Post verification of weekly wages;
- Utilizing software, developed and furnished by the United States Department of Labor (USDOL), to identify potential cases of employer tax rate manipulation and undisclosed mandatory transfers of businesses.
- Using 1099 information from the Internal Revenue Service (IRS) to investigate employers who may be misclassifying employees as independent contractors;
- Contacts from local, state, and federal law enforcement officers and correctional officers reporting suspicious activities;
- ◆ U.S. Bank utilizes Predictive Risk Manager (PRM), a licensed neural-based fraud monitoring system, which allows the Department to monitor, predict, and respond quickly to suspected fraudulent activity.

Proactive Fraud Prevention – Complex Data Analytics

The Department's current process proactively identifies suspect claims, allowing time to place holds on UI claims, investigate and prevent potential improper payments.

The foundation of this program is access to numerous data points and the ability to add more data as it becomes relevant. The Department compares fraudulent and legitimate claims to identify data anomalies or irregularities and monitors UI claims filed, flagging those that may be suspect. Employees perform manual reviews to further filter the claims and constantly share information on what patterns they are seeing. The Department is constantly evaluating and adding criteria as fraudsters adapt to our detection.

Front-Lines of Fighting Fraud

Across the Department, all employees are fully trained to recognize and report any suspicious activity, including all claims staff. In addition, the Department has a dedicated program integrity unit consisting of approximately 20 employees who investigate "work and wage" fraud and answer calls on our New Hire and Fraud Tip lines. In addition, intermediate and senior adjudicators (approximately 80 employees) investigate "work and wage" fraud and other fraud related to benefits such as "able and available", employer aiding and abetting and identity theft, while Bureau of Tax and Accounting staff review data to catch potential fictitious employer schemes.

The Department aggressively pursues additional federal funding when it is made available, evidenced by the recent federal grant award allowing the Department to hire additional fraud workers to address worker misclassification and to assist with benefit fraud investigations. These benefit fraud investigators have extensive backgrounds in criminal investigations and work on more complex and organized efforts to scam the system, such as: fictitious employer schemes; check counterfeiting; and identity theft rings. Although federal funding has been acquired for these positions in the past, there is no guarantee that funding will be made available from year-to-year. A sustainable funding source for all of our experienced investigators is critical to future fraud fighting efforts.

Outcomes for Calendar Year 2014

A portion of benefits paid are obtained fraudulently. For perspective, in 2014 the Department paid **\$732 million** in UI benefits compared to over **\$1.2 billion** in 2013. In 2014, the Department detected approximately \$20.5 million in fraud overpayments and \$16.9 million in non-fraud overpayments.

Benefit overpayments identified for a calendar year include benefit payments made in prior years.

The table on the following page illustrates historical data on benefit payments.

Combined State and Federal	2011	2012	2013	2014
Total Federal & State UI Paid	\$2,094,416,632	\$1,612,616,543	\$1,270,761,600	\$732,327,104
Fraud Overpayment	\$41,607,913	\$31,505,810	\$24,796,194	\$20,455,759
Number of cases	37,009	15,825	14,682	13,034
Avg. Overpayment	\$1,124	\$1,991	\$1,688	\$1,569
Non- Fraud Overpayment	\$46,396,840	\$31,924,842	\$26,736,198	\$16,891,298
Number of Cases	374,583	205,179	153,211	105,758
Avg. Overpayment	\$124	\$156	\$175	\$160
OVERPAYMENT TOTALS	\$88,004,753	\$63,430,652	\$51,532,392	\$37,347,057
CASE TOTAL	411,592	221,004	167,893	118,792
Avg. Overpayment	\$213	\$287	\$307	\$314

The Department follows Generally Accepted Accounting Principles and uses historical collection activity to determine the collectability of overpayments. A longitudinal study tracked overpayment collections over ten years and determined 78.3% of both fraud and non-fraud overpayments were collected. Over the next ten years, based on this historical data, the Department estimates that \$29.2 million (78.3%) of the \$37.3 million overpayments established in 2014 will be recovered and deposited into the UI Trust Fund.

The Department recovered nearly **\$40.5 million** of fraud and non-fraud overpayments in 2014, including \$2.5 million of debts 5 years and older utilizing various mechanisms, including:

<u>Department of Revenue Offset</u>

◆ The Department certifies a debt to the Wisconsin Department of Revenue to intercept a claimant's Wisconsin state tax refund.

Insolvency

 Fraud debts are not dischargeable in bankruptcy. The Department files adversary petitions to dispute discharge of the debt. A claim is also filed against the assets of the debtor.

Warrant

 A lien is placed on the debtor's personal property to secure repayment of a delinquent debt.

Payment Agreements

 Repayment agreements are available dependent upon the type and size of the debt.

Levy Against Wages and Bank Accounts

♦ A levy is issued against wages, bank accounts or any property belonging to the debtor.

Financial Record Matching Program

 A financial record matching program used to identify the accounts of delinquent Unemployment Insurance debtors, for the purpose of collecting delinquent debts.

The following chart depicts overpayment recoveries in 2014 by year of the decision.

Year Identified	Fraud	Non-fraud	Total
2014	\$2,019,138	\$9,219,534	\$11,238,672
2013	7,076,411	4,354,600	11,431,011
2012	4,986,712	1,836,201	6,822,913
2011	3,634,653	1,550,658	5,185,311
2010	2,429,473	831,355	3,260,828
2009	810,950	399,430	1,210,380
Greater than 5 years old	<u>816,319</u>	<u>494,608</u>	<u>1,310,927</u>
Total Collected in 2014	\$21,773,656	\$18,686,386	40,460,042

Other Notable Programs

Prosecution Efforts

The Department pursues criminal prosecution in cases of egregious fraudulent activity and works cooperatively with district attorneys, the Wisconsin Department of Justice (DOJ), and federal prosecutors. In 2014, 19 cases were referred for state criminal prosecution and five individuals were convicted in the United States Eastern District of Wisconsin for a fictitious employer scam.²

Cases referred for criminal prosecution can take several years to resolve. The prosecution of UI fraud as not only punishes the offender but serves as a deterrent against future fraudulent activity.

In 2015, the Department established a new procedure for referring criminal cases to prosecutors. All potential criminal prosecutions will be referred to the Bureau of Legal Affairs (BOLA). The potential prosecutions will be reviewed by BOLA legal and investigative staff to determine if the investigation meets Department standards for criminal prosecution. After the review is completed, BOLA staff will refer the case to either a county district attorney or the DOJ and act as liaison between the Department and the prosecuting agency as the case moves through the criminal justice system.

² Appendix E

BOLA staff will also serve as advocates at sentencing, not only for the Department but our partners in the business and worker community who properly utilize the UI program.

Incarceration Cross-Match

When a claimant files for UI while incarcerated, their eligibility for benefits is investigated. Anyone incarcerated for greater than 48 hours in a week is deemed unavailable for work and is ineligible for benefits, unless the claimant has been granted work release privileges.

The Department has a data sharing agreement with the Federal Social Security Administration (SSA) that allows the Department to cross-match benefits data against an incarceration database maintained by SSA; however, the SSA data is not very timely and quite often the data is received after the UI benefit payment has been made. Due to this delay and in an effort to prevent improper payments from occurring, the Department contracted with Appriss Incorporated (Appriss) in July 2014.

The Appriss cross-match identifies incarcerated claimants sooner as the information is generated on a weekly basis compared to the monthly SSA cross-match. In addition to cross-matches, the Department also uses tips, news reports, and calls from incarceration facilities to identify claims being filed by incarcerated individuals.

The graph below illustrates detection of overpayments due to incarceration.

Decision Date Year	Cross Match Type	Overpayment Amount	Avg. OP	Number of Decisions
	Appriss	\$60,064	\$277	217
2014	Other	\$59,526	\$441	135
	SSA	\$232,432	\$1,042	223
2014	All	\$308,267	\$536	575

Efforts to Authenticate Claimant Work Search

2013 Wisconsin Act 36 requires the Department to conduct random work search audits on UI claimants. In 2014, the Department conducted 11,394 random audits and issued 4,780 decisions denying benefits (a 42% denial rate) which resulted in over \$1.2 million in savings to the UI Trust Fund.

Beginning in September 2014, claimants who file their weekly claims online and are required to search for work must enter their four work search actions for each week. The Department will continue to improve its online services in an effort to increase the number of claimants reporting their weekly work search activities.

The Department will continue to conduct work search audits in 2015 and plans to dedicate more staff to conducting audits.

Efforts to Prevent Worker Misclassification

Worker misclassification is a problem facing UI programs across the nation, including Wisconsin. During 2014, Wisconsin UI auditors have identified misclassified workers on 31% of the audits that involve the construction industry. On average, each audit involving the construction industry has resulted in the reclassification of four to five workers.

Worker misclassification contributes to waste and fraud in the UI program in the following ways: the loss of UI tax revenues from employers who misclassify workers; the payment of UI claims to workers who are misclassified which result in a decrease in the reserve fund balance of the program; and, the creation of a climate of tax avoidance by employers that contributes to a decrease in voluntary tax compliance.

The Department has demonstrated its commitment to fighting worker misclassification through an ongoing initiative combining education of employers and workers and a robust program of worksite misclassification investigations.

In July of 2013, Wisconsin's worker classification website was published. The website (http://dwd.wisconsin.gov/worker_classification/), is the only one of its kind in the United States, providing employers with a clear and understandable process to assist them in determining if their workers are employees or independent contractors. The website also provides a mechanism for employers and workers to report businesses that are engaged in worker misclassification.

Worksite investigations are carried out by five experienced Department investigators, all of whom have law enforcement backgrounds. One of the investigators is full-time and the other four investigators are limited-term employees, all of which are funded temporarily through federal Supplemental Budget Request (SBR) grants. Department investigators interview suspected misclassified workers at work sites and obtain evidence for use by field auditors and legal staff.

The Department has financed the worker misclassification initiative almost exclusively through federal grants. For example, in 2013 and 2014, the Department received SBR grants from the USDOL for two limited-term investigators. The Department received additional federal funding in September of 2014 through a competitive federal grant award, for two additional limited-term investigators and a project field auditor.

The worker misclassification initiative has already demonstrated a record of success during its first full year of operation. The worker classification website has had **184,508** hits from unique Internet protocol addresses during 2014. The website has yielded 39 tips in 2014 which have resulted in 21 misclassification investigations. The investigative staff has conducted 76 field investigations resulting in 46 referrals to the Field Audit Section. On average, an audit conducted by the Department resulting from a referral by investigators has yielded 12 misclassified workers and an additional \$4,722.00 in unpaid UI taxes.

Through the additional resources made available by federal grant funding, the Department has committed to conducting a total of 300 worker classification field

investigations in 2015 and 2016. Members of the investigative team will hold meetings with a minimum of ten contractors that have utilized large numbers of misclassified workers. The goal of the meetings will be to educate the employers on worker misclassification, warn them of the legal and financial consequences of misclassification and work with the employers to bring them into voluntary compliance with the worker classification laws.

Members of the audit and investigative team will work proactively with the construction industry to educate all industry on worker misclassification and will provide presenters at a minimum of 12 construction industry events, labor union meetings and other public forums on worker misclassification.

Employer Audits

During 2014, the Department's Field Audit Section conducted 2,101 audits of employers, resulting in assessments totaling nearly \$1.3 million. Auditors identified 4,709 misclassified workers during the 2,101 audits, with over two misclassified workers being identified on average per audit.

Combatting Fictitious Employer Schemes

Department staff has developed a statistical model that involves extensive analysis of the data collected that detects the establishment of fictitious employers. The individuals who establish the fictitious businesses then submit fraudulent UI claims.

Tax Offset Program

The Department participates in the United States Treasury's Tax Offset Program (TOP) to intercept federal tax refunds. By utilizing the tools available through TOP, the Department was able to recover \$8.2 million in fraud overpayments, \$1 million in non-fraud overpayments and \$400,000 in fraud penalties in 2014.

MAINTAINING PROGRAM INTEGRITY

The Department remains committed to protecting the integrity of the UI program and in 2014, implemented a data analytics program to detect fraud quickly and prevent fraudulent UI benefit payments. The Department is in the early stages of creating a website specifically for identifying individuals who have been convicted of fraudulently claiming UI benefits and also for employers who have had a tax warrant issued due to unpaid UI taxes. The Department is also utilizing the following strategies to enhance the UI program:

- Implementing the standard operating procedures as recommended by the USDOL to process matches from the State and National Directories of New Hires.
 - The Department mails a letter to claimants instructing them to contact the Department and provide additional information regarding their employment status.

- This process reduces the potential for fraudulent overpayment of UI benefits.
- Building stronger relationships with other state's UI agencies and working closely
 with the USDOL Office of the Inspector General to identify and investigate criminal
 cases involving fraud and share information on preventing and detecting fraud.
- Enhancing Department computer systems to detect fraud by tracing internet protocol addresses and identifying claims filed for UI benefits from duplicate addresses or telephone numbers.

The Department continues to explore methods to detect fraudulent claim filing and is investigating the possible addition of identity-proofing technology, as described below.

21st Century Identity-Proofing Software

Since the migration from in-person claims servicing to a telephone and web-based system, a critical issue facing all agencies that administer UI programs is the inability to physically verify the identity of a claimant before the claim is paid. In an effort to modernize this process, the Department recently solicited input from multiple vendors that specialize in providing identity-proofing solutions in both the public and private sector.

From the responses received through the Request for Information (RFI), the Department will develop a strategy to accurately confirm the true identity of a claimant prior to a claim being filed. Identity-proofing technology is new to UI programs and is seen as a game-changer by UI experts across the nation. Wisconsin aims to be a leader in implementing this technology, joining only a handful of other states.

Conclusion

Unemployment Insurance fraud is a national problem and Wisconsin's strong commitment to enhancing program integrity demonstrates an unwavering commitment to the reduction of fraud in the Wisconsin UI program. Through education efforts the Department has communicated the many penalties for committing UI fraud and utilized industry partners to expand the reach of fraud investigations. Through enforcement and collection efforts, the Department expects to collect 78% of overpayments established in 2014 over the next ten years.

In cases of egregious fraud, the Department will seek the maximum criminal penalty allowed under the law. In addition to seeking more convictions, individuals who have been convicted of UI fraud and businesses that have evaded UI tax payments will be posted on the Department website, putting a face on fraud.

The Department will continue to utilize existing tools to prevent, detect and recover fraudulent benefit payments and constantly adapt to the ever evolving nature of UI fraud. As fraud schemes change, our approach will change. In 2015 we will continue to enhance our ability to fight 21st century fraud with modern fraud prevention resources.

Appendices

Appendix A

Fraud Overpayment Detection Amounts and Decisions by Source for 2013-2014

Detection Method	2014 Amount	2013 Amount	2014	2013
			Decisions	Decisions
Wage Record Cross match	\$7,858,128	\$8,108,195	4,242	3,941
Post Verification of Wages	931,004	933,150	553	510
Liable Employer Protests	1,755,427	2,608,499	1,487	1,798
Tips and Leads from Other than Liable Employer	478,163	935,648	386	554
State New Hire Cross match	1,003,429	945,372	1,357	1,522
National New Hire Cross match	151,749	94,586	101	58
Border Sate Cross match	16,452	612	8	1
Quality Control	87,570	61,062	28	29
Reversals	10,409	2,737	8	3
Field Audit Discoveries	73,248	34,435	16	21
Interstate Cross match	240,914	346,995	80	138
Agency Detection – Not Covered by Other				
Codes	7,228,377	9,793,813	4,289	5,442
State Payroll Cross match	538	0	1	0
Claimant Initiated	363,713	498,307	218	275
TOTALS	\$20,199,121	\$24,363,411	12,774	14,292

Appendix B

Non-Fraud Overpayment Detection Amounts and Decisions by Source for 2012-2013

Detection Method	2014 Amount	2013 Amount	2014 Decisions	2013 Decisions
Wage Record Cross match	\$1,601,978	\$1,640,894	3,741	3,445
Post Verification of Wages	3,318,309	4,532,811	69,912	96,613
Liable Employer Protests	3,128,835	4,600,983	7,725	11,658
Tips and Leads from Other than Liable Employer	542,104	881,436	1,261	1,960
State New Hire Cross match	993,695	1,217,101	3,816	4,945
National New Hire Cross match	40,942	35,843	127	103
Border Sate Cross match	0	3,993	0	5
Quality Control	36,375	38,601	108	117
Reversals	1,103,884	1,480,710	612	818
Field Audit Discoveries	4,369	92,185	6	66
Project Clean Data	0	92	0	1
SSA Pension Check	0	324	0	1
SAVE (Alien Verification)	2,440	213	1	1
Interstate Cross match	28,392	32,978	49	86
Deceased Citizen Cross match	33,686	4,399	10	2
Agency Detection – Not Covered by Other				
Codes	3,795,646	8,151,183	8,856	19,494
Fictitious Employer Cases	285	134	1	2
Claimant Initiated	2,205,680	3,545,075	9,419	13,640
TOTALS	\$16,836,620	\$26,258,955	105,644	152,957

^{*} A non-fraud overpayment occurs when a claimant reports information to the Department that they believe to be accurate, but the Department later finds it needs to be corrected. Material facts are not deliberately withheld in an effort to obtain benefits.

Appendix C

Forfeiture, Benefit Reductions, and Overpayment Penalties

Forfeiture Assessment and Collection, Benefit Reduction Amount and Penalty Assessment and Collection 2011-2014*

Other fraud-related activity	2011	2012	2013	2014
Forfeitures Assessed*	\$40,775,475	\$39,469,232	\$11,949,972	\$2,073,555
Benefit Amount Reduction (BAR)	\$0	\$7,582,891	\$32,690,125	\$43,264,146
Penalties assessed**	\$0	\$20,768	\$2,202,840	\$2,823,964
Recovered for all years Assessed				
Forfeitures Collected	\$11,454,179	\$9,366,384	\$8,592,250	\$3,309,935
BAR Satisfied	\$0	\$50,632	\$3,102,731	\$5,133,741
Penalties collected**	\$0	\$603	\$327,106	\$1,774,331
Overpayments Collected				
Fraud	\$15,597,067	\$25,223,873	\$23,990,550	\$21,773,656
Non-fraud	\$28,099,276	\$24,945,202	\$25,112,055	\$18,686,386
Total	\$43,696,343	\$50,169,075	\$49,102,605	\$40,460,042

^{*} For benefit weeks before 10/12/2012 forfeitures (penalties) were assessed and future UI benefits were withheld to satisfy the assessment. With 2011 Act 198, the forfeiture concept was changed to Benefit Amount Reduction (BAR) or ineligibility for benefits in the amounts of 2 times the weekly benefit rate for the 1st act of fraud, 4 times the weekly benefit rate for the 2nd act of fraud and 8 times the weekly benefit rate for each act subsequent to the second determination.

^{**}In November 2011, the federal government enacted a mandate that states impose a 15% penalty on fraud overpayments by October 21, 2013, to be placed in states' unemployment reserve funds.

Appendix D

Typical Fraud Detection Tools Used by the Department

- Cross Match benefit claim records against employment records
- ♦ Interstate Wage Record Cross Match
- Wisconsin's New Hire Cross Match (SDNH) matches Wisconsin employer reports of new hires and benefit records
- National Directory of New Hire Cross Match (NDNH) matches other state employers' reports of new hires to benefit records
- ♦ Vital Statistics (death records) Cross Match
- ◆ Verification of work authorization status via the Systematic Alien Verification for Entitlements (SAVE) Program with U.S. Citizen and Immigration Services
- ♦ Field audits of employers
- Employer complaints and tips from the public of suspected and observed fraudulent claims
- ♦ Department staff detection during investigation and review of UI records
- ♦ "Bad Social Security File" identifying prior abuses of Social Security numbers
- ♦ Post Verification of Weekly Wages, Form UCB-23
- Automated scans of employer tax information used to identify potential cases of employer tax rate manipulation and undisclosed mandatory transfers of businesses
- ◆ Using 1099 information from the IRS to investigate employers who may be misclassifying employees as independent contractors
- ♦ Coordination of special investigations with Wisconsin Office of Privacy Protection
- ♦ Contacts from local, state, or federal law enforcement officers and correctional officers reporting suspicious activities

Appendix E

Department of Justice
U.S. Attorney's Office
Eastern District of Wisconsin

FOR IMMEDIATE RELEASE

Wednesday, December 17, 2014

Milwaukee Man Sentenced to 6 Years in Prison for Unemployment Insurance Fraud and identity Theft

United States Attorney James L. Santelle of the Eastern District of Wisconsin announced that, on December 16, 2014, Calvin V. Sanders (52) of Milwaukee, Wisconsin was sentenced in the United States District Court to a total of 76 months imprisonment for his involvement in an unemployment insurance fraud scheme and aggravated identity theft.

In addition to Sanders, four other individuals were convicted of participating in the scheme to defraud by obtaining unemployment insurance benefits through mail and wire fraud. Sanders' coconspirators, Travis Arrington (29), Ebony Bates (36), Nicole Porter (39) and Jacob Shaw-Downey (25), received sentences ranging from time served to 10 months imprisonment. Arrington, Bates, and Shaw Downey are Milwaukee residents, and Porter is a resident of Gary, Indiana. In the course of the scheme, the conspirators obtained a total of \$357,420 in unemployment insurance benefits from the Wisconsin Department of Workforce Development. The court ordered that \$357,420 in restitution be paid by the defendants jointly and severally.

Unemployment insurance benefits are provided by the federal and state government to individuals who have suffered involuntary job loss. According to information disclosed in court, Sanders created several fictitious companies for the purpose of defrauding the government of unemployment insurance benefits. Many accounts were created using the unlawfully obtained names and Social Security Numbers of unsuspecting individuals who were then registered as employees of the fictitious companies for the purpose of receiving unemployment insurance benefits despite the fact that no work was ever performed. In some instances, accounts were created in the names of individuals who knowingly participated in the scheme to defraud the government. A number of the identity theft victims resided in a rehabilitation center located in Gary, Indiana, where co-conspirator Nicole Porter was employed as certified nursing assistant.

In announcing these sentences, United States Attorney Santelle said: "The criminal conduct of these defendants, acting both individually and collectively, defrauded the government of significant amounts of money intended for the legitimate benefit of citizens who have lost employment involuntarily. The sentences imposed on them reflect the serious nature of the fraud and the purposeful victimization of individuals and government programs." Santelle specifically commended the agents and staff of the

United States Department of Labor, the United States Postal Inspection Service, the Wisconsin Department of Justice, and the Wisconsin Department of Workforce Development for their "purposeful, comprehensive, and effective identification and investigation of these defendants, resulting in their criminal convictions and the sentences imposed on them this week."

"The prosecutions illustrate the Office of Inspector General's commitment to combating unemployment insurance fraud. We would like to thank the Wisconsin Department of Workforce Development for their support in identifying the unemployment insurance fraud and their investigative partnership in ensuring the accountability and integrity of the program," stated James Vanderberg, Special Agent-in-Charge of the United States Department of Labor's Office of Inspector General, Office of Labor Racketeering and Fraud Investigations in Chicago.

The case was investigated by the United States Department of Labor in collaboration with the Wisconsin Department of Justice – Division of Criminal Investigation, the Wisconsin Department of Workforce Development, and the United States Postal Inspection Service. The case was prosecuted by Assistant United States Attorney Tracy M. Johnson.